
# At the Intersection of Public Health and Transportation

Promoting Healthy Transportation Policy









n many neighborhoods, kids are bused to school because the main route to school is not safe for walking. In others, the community is designed so the only way to get to essential services like health care is to drive a car, if you have one. Likewise, in some communities, the nearby supermarket sits across a busy, 4-lane road with little attention concerning the needs of pedestrians to get there. This lack of attention to how we build our supporting community structures often translates into neighborhoods that lack bike paths and parks; that are too far from offices, schools, and shopping centers to walk; and that are inaccessible by public transportation. We also know that the health of people in many of our nation's communities is suffering, with many US residents growing entary and at greater risk for preventable diseases such as heart disease, stroke, and diabetes. The

more sedentary and at greater risk for preventable diseases such as heart disease, stroke, and diabetes. The convergence of these 2 problems—poor community design and a rising rate of preventable diseases—creates an important opportunity to improve our health as we redesign our communities for the next century.

A healthy community is one that promotes healthy people by ensuring access to safe and nutritious foods; safe places to walk, run, or bike; clean air and water; adequate and accessible health care systems; and other

healthy enablers. One of these healthy enablers is our transportation system. Current research demonstrates that how we build our transportation systems, how and on what modality we use them, and how we get people and things from one place to another affects our health. Enduring a long, tedious commute causes stress, which can exacerbate heart disease and our mental state and increases our risk of experiencing a traffic incident. In neighborhoods without a grocery store nearby, residents do not have access to nutritious foods, and people lacking access to preventive health services put themselves at risk by missing critical screening exams because of poor access to medical care services. Living near a superhighway, port, or a bus or train depot exposes people to increased levels of toxic air pollutants, and many of these same vehicle emissions contribute to global warming.

What's the fix? We need a comprehensive commitment to build transportation networks that serve our need to get from one place to another in a way that enhances our health while optimizing the trade-offs from our transportation and development needs. Our communities would benefit from a system that enables all residents access to affordable and secure housing, nutritious food, clean air and water, mass transportation, safe sidewalks, streets, and playgrounds, health services and opportunities for social networking.

The federal transportation bill, the Safe, Accountable, Flexible, Efficient, Transportation Equity: A Legacy for Users (SAFETEA-LU), a nearly \$300 billion federal investment in transportation infrastructure, is due to be reauthorized in 2009. Its reauthorization presents an opportunity to promote health as a critical consideration in transportation policies, to enforce and expand on existing provisions that promote health and safety, and to reform the US transportation system to meet today's demands. Let's work together as a public health community to ensure that we take this opportunity and run with it.

## INTRODUCTION

The US transportation system consists of a complex array of roads, highways, bridges, ferries, ports, public transit, and bike and walking paths that allow people and goods to get from one place to another. These systems, along with their design and construction, help shape communities and affect the health of the people who live, work, and play in them.

The front pages of newspapers across the country regularly feature stories about gas prices, traffic jams, truck and car crashes, long commutes, congestion, the rise of asthma and obesity, and climate change. Most people—young and old, parents and grandparents, factory workers and CEOs, mayors and senators—are worried and thinking, "What needs to be done to alleviate the stress of today and prepare for the generations to come?"

### Transportation and Community Design Affect Human Health

For the past 50 years, roadways and communities have been designed and built to favor automobile use. In the beginning, the combustion engine and the creation of the highway system had a significant positive impact on public health. They allowed for the movement of waste away from the population centers and connected communities. Over the years, however, the transportation system has changed. The use of rail to move goods has diminished. Communities began to be developed away from town centers and public transit. As a result, suburbia and sprawl were created. Sprawling communities are characterized by dispersed populations, a rigid disconnect between homes and services, lack of a town or city center, and a network of roads that lack access and connectivity.<sup>1</sup>

#### **Everyday Ways that Transportation Affects Health**

Living in a suburban, sprawling community limits the opportunities to incorporate physical activity into daily life. Residents must drive to work, school, and services. Lack of physical activity is a risk factor for obesity, which can lead to a host of chronic diseases.

City dwellers get adequate exercise because walking is generally how they get to and from places, including public transportation.

Highways and transportation depots such as ports and bus stations are often located near lower-income communities. Residents living in these communities are exposed to air pollutants and often suffer from higher rates of lung cancer, asthma, and other respiratory illness.

The transit disadvantaged, those without access to transportation, sometimes go without needed health care simply because they have no way of getting to and from a health care facility.

Children who live where they can walk or bike safely to school are generally happier and healthier.

Traffic safety laws, such as safety belts, speeding, and drunk driving enforcement, have helped a great deal to decrease traffic incidents.

Research shows that land-use planning, including transportation decisions, directly and indirectly affects human health by influencing a wide range of environmental factors, physical factors, and social factors. These types of factors are often described as the social determinants of health.<sup>2,3</sup> Although the positive effects of mobility on health are substantial, the negative effects are also profound and costly. How transportation looks and is shaped in suburbia compared with rural communities and urban centers varies across the country; however, they are all affected by federal and local transportation policy.

#### Transforming Transportation Policy to Promote Public Health and Safety

The current federal surface transportation bill—the Safe, Accountable, Flexible, Efficient, Transportation Equity: A Legacy for Users (SAFETEA-LU)—will come before Congress for reauthorization in 2009. The reauthorization

provides a tremendous opportunity to promote transportation policies that improve human health and safety (referred to throughout this report as *healthy transportation policy*), to enforce and expand on existing provisions that promote health, and to reform the US transportation system to meet 21<sup>ST</sup> century demands.

Transforming the current system to achieve transportation policy that helps to improve public health and safety will require a convergence of many disciplines, such as public health, planning, engineering, and environmental studies. Because of the significant effect of the built environment on health and the direct effect that transportation decisions have on land-use and community design, public health practitioners have a critical role to play to achieve this transformation. This report, *At the Intersection of Public Health and Transportation: Promoting Healthy Transportation Policy*, is intended for the public health community. It provides evidence-based information about how transportation policy and practice affect public health. It describes federal transportation policy and how to smartly use our transportation dollars to move commerce and people from place to place while building healthier communities. Finally, it introduces Transportation for America (T4America), a national grassroots coalition working to transform national transportation policy.

# The Connection Between Public Health, Land Use and Transportation

The built environment—defined as the human-made features of our communities such as buildings, public resources (libraries, clinics, and schools), land-use patterns and the transportation system—has a direct impact on human health. <sup>4-7</sup> In many ways, it has improved our quality of life, but it can also contribute to unhealthy, harmful outcomes. Current transportation and related land-use policies favor a society that is auto dependent. Such a dependency is costly not only to the pocketbook but also to the safety and well-being of all residents.

Studies show that communities designed with dense residential areas, mixed use neighborhoods (residential combined with commercial use), and connected streets and paths enjoy better health. Residents living in these communities are more physically active, enjoy more social interaction, develop social capital, and have improved mental health. Many existing transportation and related land-use decisions affect the health and safety of our citizens in a harmful way, specifically by reducing opportunities for physical activity, polluting the air (which also contributes to the climate crisis), increasing likelihood of traffic incidents, and exacerbating poverty and inequity. A,5,8-10

Mental health, noise pollution, and water quality are also affected by transportation and land-use decisions. Negative health outcomes can be associated with the stress of living near a major roadway and with dangerous road crossings. Motor vehicles are a major source of noise pollution. Runoff from roadways contains many pollutants—sediment, bacteria, heavy metals, and petroleum hydrocarbons—that then find their way into ponds, lakes, and streams, and eventually the drinking water system. Further, as a result of sprawl and the movement of many families to the suburbs (for more space and affordable housing), many people have long





commutes to work. Long driving commutes are associated with stress-related health effects and physical ailments such as back pain and heart disease.

#### **Physical Activity**

Obesity in the United States is climbing at alarming rates. In fact, obesity is the nation's fastest rising public health problem. According to the Centers for Disease Control and Prevention, 16% of children are obese (12 million are overweight) and the majority of adults (66%) are overweight or obese. <sup>12</sup> Overweight children are more likely to become obese adults. Obesity rates are highest among blacks, Hispanics, and low-income households. 12 Obesity and inactivity lead to many other chronic diseases such as high blood pressure, heart disease, osteoarthritis, cancer, stroke, and diabetes.<sup>12</sup>

Unfortunately, the opportunity to be physically active is being essentially engineered out of daily life. Communities are spread out with limited connectivity to other communities or services; there is often no walking/biking or public transit that allows people to get to home, school, work, or play safely. Auto-oriented communities are directly linked to low rates of physical activity.<sup>7</sup>

The cost of obesity and inactivity to society is enormous and growing. In 2004, the total cost (including health care and loss of wages) of being obese or overweight was estimated at \$117 billion, 14 and physical inactivity's health care tab runs up to \$76 billion per year. 15

#### Safety

Traffic injuries and fatalities (from motor crashes as well as bike and pedestrian accidents) are also an enormous public health problem. In 2005, they were the leading cause of death for people ages 5 to 34 in the United States and the leading cause of injury-related death among all ages. 16 Over the past 2 decades, US traffic fatalities have averaged approximately 43,000 annually, with approximately 2.5 million people injured on our roads every year.<sup>17</sup> In addition to loss of life, traffic crashes costs about \$164 billion annually in property damage and injuries.<sup>18</sup>

The amount of time people spend on the road, and the number of drivers, has increased dramatically over the years. People drive longer distances in 1 trip (e.g., longer commutes), which increases the likelihood of a traffic incident simply because more people are on the roads.<sup>17</sup> The way that roads and highways have been designed and built for the past 60 years also contributes to traffic safety. Roads and highways are often designed and built to increase and accommodate the demand for transport; they are designed for fast and easy travel with multiple lanes, no sidewalks, and distant and minimal crosswalks. Safety is of particular concern to pedestrians and bicyclists in sprawling neighborhoods where there is a lack of safe routes to walk and bike. 19

#### Improvements in Motor Vehicle and Passenger Safety Have Come a Long Way

Despite an increasing number of traffic incidents, tremendous improvements in traffic safety have been made. Public health has worked to introduce drinking and driving prevention programs and young driver safety programs and interventions, to ensure the passage of safety belt laws, to improve child passenger safety, and to promote the design of safer vehicles. The public health community, along with its many partners, including the National Highway Traffic and Safety Administration, will continue to work to improve traffic safety into the 21<sup>ST</sup> century.

Motorcycle safety is also a growing issue. The number of motorcycles on US roads has grown rapidly over the past decade, and deaths from crashes have grown even faster.  $^{20}$  Motorcycles account for 13% of crash fatalities.  $^{20}$ 

#### **Air Quality**

Air pollution is associated with several health issues, including asthma and respiratory illness, heart disease, and cancer. Like obesity, asthma is a major public health problem in the United States.<sup>21</sup> More than 32 million people in the United States have been diagnosed with asthma at some time. Of the 22 million people who currently have asthma, 12 million have had an asthma episode or attack in the past year. 22 Four thousand people die each year from asthma-related causes, and asthma is a contributing factor for another 7,000 deaths every year.<sup>22</sup> Asthma prevalence among children increased an average 4.3% per year from 1980–1996. 21 Each year, asthma accounts for 14. million days of missed school days by children.<sup>23</sup> Asthma is seen more often among children, women and girls, African Americans, Puerto Ricans, people in the Northeast, and those living below the federal poverty level, and those with particular work-related exposures. <sup>23</sup> The US cost of health issues associated with poor air quality from transportation is between \$40 billion and \$64 billion per year.<sup>24</sup>

Living, working, going to school, or playing near major roadways increases the risk of asthma as well as other health conditions, such as cancer, respiratory illness, and heart disease.<sup>25-27</sup> Communities lo-

cated near heavily traveled highways have a disproportionately higher rate of lung cancer.<sup>27</sup> Air pollutants, including carbon monoxide, nitrogen oxides, and particulate matter (which is found primarily in diesel exhaust), are found along high traffic roads.<sup>27</sup> According to the US Census Bureau, 36 million people live within 300 feet of a 4-lane highway, railroad, or airport.<sup>28</sup>

Moreover, carbon dioxide is a greenhouse gas and the biggest human activity—related contributor to global climate change. <sup>29</sup> In addition to the obesity epidemic, climate change is one of the most important public health issues of the  $21^{ST}$  century. Transportation is one of the largest contributors to greenhouse gas emissions in the United States, and emissions from transportation make up one third of carbon dioxide emissions. <sup>30</sup> The US transportation sector accounts for 10% of the energy-producing greenhouse gas emissions worldwide. If left unchecked, these emissions could increase to 80% above current levels by 2060. <sup>31</sup>

#### Social and Health Inequities

At the core of public health service is the goal of achieving equal health for all—a goal that is particularly important for those most vulnerable: the poor, the elderly, children, disabled individuals, and underserved minorities. In the United States, for the leading health indicators, the burden of disease and premature death is highest among these vulnerable populations. <sup>33</sup> The reasons for these health disparities are frequently attributed to by their lower socioeconomic status. Often they are the result of life-long exposures to meager, and sometimes toxic and

#### A Community Group Takes Action Against Air Pollution "The Dirty Diesel Campaign"

In 2000, a West Harlem environmental activist group called WEACT and several northern Manhattan residents filed a complaint with the US Department of Transportation (DOT) against the Metropolitan Transit Authority (MTA) because six of seven diesel bus depots are located in northern Manhattan. Diesel exhaust is a harmful air pollutant that is associated with lung cancer. A study by the US Environmental Protection Agency found air pollutant levels as much as 200% greater than allowable standards. Back in May 1997. WEACT launched a public awareness campaign urging MTA to use natural gas and clean fuel buses.

US DOT responded to the complaint by charging the MTA with "violating civil rights of residents" and concluded MTA must consider environmental justice principals in locating depots. Today, WEACT is working to make MTA accountable and adhere to DOTs mandate through the use of natural gas and clean fuel buses. <sup>20</sup>

unsafe, living conditions. Many of the health concerns caused by these living conditions are exacerbated by a decreased capacity to improve health, such as poor access to safe recreational areas, high-quality education, and gainful employment. Inadequate or poorly planned transportation systems further exacerbate the problem.

Increased access to health care reduces health disparities. However, health care alone cannot eliminate the burden of poor health and health disparities-improving and preventing unhealthy living conditions in the community environment will result in greater health equity. The World Health Organization refers to conditions that can be reasonably improved as social determinants of health.<sup>2</sup> At the basic



level, social determinants of health are the social and economic conditions under which people live. Transportation and land-use policies and programs that promote equal and just health are imperative to eliminating health inequities.

#### Transportation and Health Inequity

Nearly one third of the US population is transportation disadvantaged. 33 Many of these individuals and families are vulnerable. They cannot easily access basic needs such as healthy food choices, medical care, gainful employment, and educational opportunities. Many low-income families have been forced to live outside city centers where housing is more affordable and access to public transportation is limited. These families often spend more on driving than health care, education, or food. The poorest fifth of US families, earning less than \$13,060 per year, pay 42% of their income to own and drive a vehicle.<sup>34</sup> Those families earning \$20,000 to \$50,000 spend as much as 30% of their budget on transportation.<sup>35</sup> In addition, lower-income neighborhoods often lack safe places to walk, bike, or play and access to healthy and affordable foods.<sup>7</sup>

Transportation and housing are the 2 biggest household costs for most families. 33 Often, affordable housing and employment are not accessible to lower income families who want to use public transportation.<sup>34</sup> Some family members may take multiple bus or other public transit routes to obtain employment. These families may be forced to purchase a car, which if affordable, still constitutes a huge financial drain.

In urban settings, busy roads and transit facilities (e.g., bus and train stations) are often located in low-income neighborhoods and in communities of color. As discussed earlier, living near a transit station or a busy road, is linked to poor air quality and increased respiratory illness.

#### Achieving Positive Health Outcomes Through Transportation Policy

Fifty percent of the leading causes of death and illness in the United States—traffic injuries, heart disease, cancer, diabetes, and respiratory illness—are preventable. These diseases have several risk factors that can be mitigated by transportation policies—policies that promote the design and development of healthy communities. Because the transportation system touches most aspects of daily life, optimizing transportation and community design can play an important role in improving health.

Improving the health of US residents and helping to prevent disease through reformed transportation policy can be achieved through a variety of means:

- Offering balanced and affordable modes of transportation (including driving, biking, walking, and public transit) and, where possible, helping to decrease reliance on automobiles;
- Building communities and improving connectivity so that residents can safely walk or bike to work, school, home, play, public transit, and services;
- Ensuring public transit can be reached safely without needing to drive:
- Increasing opportunities for residents in sprawling communities to be physically active;
- Improving injury prevention and installing safety and protective measures where needed;
- Sustaining and improving motor vehicle safety;
- Increasing US energy independence and investing in identification of alternative fuels sources;
- Educating US residents about the health benefits of walking, biking, and safe transportation behaviors; and

#### Health Impact Assessment: A Useful Tool

A group of investigators at UCLA recently conducted a health impact assessment (HIA) of possibly redirecting of "spillover" funds for transit (budget cuts to transit) to the general state fund. The HIA found that state transit budget cuts would primarily affect smaller transit agencies and those they serve—the poor, children, seniors, and the mobility impaired. Cutting back on these services could have considerable impacts on the health of these populations. Other findings from the HIA confirmed the health benefits of providing balanced transit options and helping to decrease reliance on driving. Benefits included improved air quality, increased physical activity, improved mental health, and a boost in social capital. 36

Assessing the potential health impact\* of all major transportation, land-use decision, or planning activities.

# Overview of the Federal Transportation Bill

Federal transportation dollars have been used to improve public health and safety; however, the amount of these dollars is minimal. The US Federal Department of Transportation (DOT), specifically the Federal Highway Transit, Federal Highway Administration, and National Traffic Highway Safety Administration, is the administrator of funds under the federal transportation bill. Money flows from DOT primarily to the state transportation departments. The Highway Trust Fund (HTF) is the primary funding source for transportation. HTF money comes from an 18¢ per gallon federal gas tax. Money is distributed from the HTF to states largely based on how much money the state has contributed.

States are responsible for making sure cooperative transportation planning and decisionmaking happens. Metropolitan planning organizations (MPOs) are policymaking organizations composed of representatives

<sup>\*</sup>A health impact assessment (HIA) is a useful tool for planners, public health practitioners, officials, and those responsible for making decisions about development projects, including roadways, transit, commercial, and the like.<sup>36</sup> HIAs help determine the potential effect of a development on public health and are especially helpful in identifying effects on vulnerable populations.<sup>36</sup> HIAs are widely used in Europe, and their use is increasing in the United States.<sup>36</sup>

from local government and transportation authorities. They exist in urban areas with a population of more than 50,000 people. <sup>38</sup> Currently, there are 385 MPOs, which are funded through federal transportation dollars at \$300 million annually. MPOs work with state transportation agencies and regional officials to develop transportation plans at the regional level.<sup>38</sup> In addition to MPOs, the US secretary of transportation can designate transportation management areas (TMAs) for metropolitan areas with a population greater than 200,000.

Historically, rural communities and their needs have been somewhat overlooked in the transportation planning and decisionmaking process. Rural planning organizations (RPO), typically a network of local planners and officials, do exist in smaller communities. However, it is up to state transportation officials to engage RPOs in transportation planning and decisionmaking. Because of the way in which transportation dollars are allocated from HTF, in general, rural states often receive less money than more densely populated states, so transportation dollars can be limited in more rural areas.

Transportation and planning officials have successfully worked together to improve traffic safety. However, other public health programs and parts of the public health system have not typically overlapped with the transportation system. In practical ways, this means that the transportation agencies and the transportation community do not typically work or consult with the public health agencies and the public health community, especially at the state level. At the local and community levels, the connection is better but not complete or widespread. There are good examples of community pockets where public health and planning are working together to build and design healthier places to live, work, and play. Some programs and grants mandated at the federal level are being used to benefit public health at the community level.

#### Federal Transportation Dollars and Health and Safety Programs

SAFETEA-LU is the biggest federal surface transportation bill to date. It was signed into law in 2005. The purpose of the law is to provide funding and direction for the maintenance and development of the US transportation system. The 2009 reauthorization of SAFETEA-LU provides an opportunity to change the blueprint for transportation policy and to set priorities for how federal transportation funds should be spent. Congress authorized \$244.1 billion for federal transportation over a 5-year period from 2005–2009. 39,40

At a broad national level, there are 3 primary categories of federal transportation funds: federal aid to highways, public transportation, and highway and motor vehicle safety. Public transportation and highway and motor vehicle safety is less than 21% of the total budget. Of the \$244.1 billion, \$192.1 billion goes to highways, \$45.2 billion to public transportation, and \$5.8 billion to highway and motor vehicle safety. 40

Of the many programs within the federal transportation bill, 6 core programs account for approximately half the total funding (\$123.5 billion). The core programs and (authorized) funding levels are for 5 years, unless stated otherwise:

- Surface Transportation Program: \$32.5 billion
- National Highway System: \$30.5 billion
- Interstate Maintenance Program: \$25.2 billion
- Bridge Program: \$21.6 billion

- Congestion Mitigation and Air Quality Improvement Program (CMAQ): \$8.6 billion
- Highway Safety Improvement Program (HSIP, 4 years, authorized in 2006): \$5.1 billion

#### **Dollars for Public Health and Safety Are Minimal**

The federal transportation bill provides minimal dollars to programs that affect public health and safety. The 2 core programs that help to improve health and safety, HSIP and CMAQ, account for just a little more than 11% of the core funding. Table 1 shows a list of federal transportation programs—big or small—that help improve health and safety, and the type of public health issues they help to improve. These programs are effective, but more is needed.

HSIP was authorized in 2006 to provide funds to states to reduce traffic fatalities and serious injuries on public roads. HSIP gives states that have a strategic highway safety plan greater flexibility in how they can use HSIP funds. States with plans can use funds for safety enhancement projects on any public road or railway.

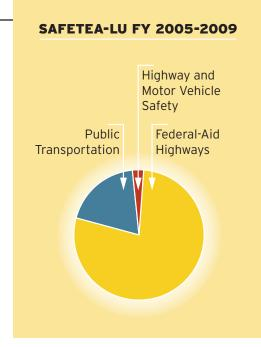
A notable and very beneficial public health and safety program in the transportation law funded through the HSIP program is Safe Routes to Schools.

Safe Routes to Schools provides funds to states and localities to enable and encourage children to walk and bike to school. The program facilitates planning and development of projects that improve safety; increase physical activity; and reduce traffic, fuel consumption, and air pollution in and around schools.

Several smaller-scale safety programs include improving bike and pedestrian safety; enhancing traffic signs and pavement for older drivers and walkers; and supporting tollbooth worker safety, motorcycle safety, and work zone safety. The federal law also provides funds for nonprofit organizations to collect data and to conduct public awareness campaigns to improve public safety such as the Street Smart Pedestrian and Bicycle Safety campaign (in the District of Columbia, Maryland, and Virginia), and community maps programs—in which communities collect and map road and crash data using Google Earth.

The CMAQ program provides funds to states (on the basis of population and severity of pollution) for projects and programs that improve air quality for ozone, carbon monoxide, and particulate matter in areas that do not or have not met clean air standards—these areas are called nonattainment areas. These air pollutants compromise lung function and cause respiratory problems and are harmful to public health. The main culprit for particulate matter is diesel. Programs that provide diesel retrofits—devices and options that reduce exhaust emissions, which result in cost-effective improvements in air quality and decrease harmful emissions—are given priority.





Additional programs that promote health and safety under CMAQ support recreational trails, scenic byways, and nonmotorized transportation pilot studies. The pilot studies are designed to demonstrate how walking and biking can help solve transportation problems. Programs that increase opportunities for residents to walk and bike through programs, such as Rails to Trails and nonmotorized pilots, have been shown to increase physical activity and lead to improvements in health.41

Several formula grant programs exist to provide funding for improved public transportation and capital investment projects. They focus on improving and enhancing transit in urban areas, for the disabled (e.g., the New Freedom Program) and the elderly, and for rural services and fostering the development of local capital investment transportation projects (new starts and small starts program). These programs help to improve transit systems such as heavy and light rail, buses, streetcars, and ferries.

#### Marin County Safe Routes to School Program-A Promising **Example**

Since 2002, Marin County has significantly increased the number of kids who walk (by 64%), bike (by 114%), or are carpooled (41,000) to school. The Safe Routes to Schools program offers a number of best practices and ways to get involved on its Web site at www.saferoutesinfo.org.

The research and training components in the federal transportation bill that focus on public health and safety are limited.

The funding (authorized and appropriated) for all of the public health and safety programs from 2005–2009 is shown in a table on page 12 of this report. The money spent on public health and safety programs is minimal. In addition, spending on programs that improve public health has received limited increases in funding from year to year and even decreases in some programs. The actual funds that are appropriated for public health programs are generally lower than authorized, which is not surprising given the deficits in the overall economy and within the federal transportation budget.

# Transportation Is at a Crossroads: A Call to Action for Public Health Professionals

Given that many of the emerging issues and extreme challenges faced by the nation today are linked in one way or another to transportation, including obesity, air quality and climate change, congestion, energy independence, and sprawl, the US transportation system is in critical need of reform. The coming reauthorization of the federal transportation bill provides a crucial opportunity to help shape how the transportation sector is reformed. Along with many other partners, public health has a critical role to play.

What needs to be done to alleviate the stresses of today and prepare for the generations to come? The US government and the general public must be committed to creating a balanced and equitable transportation system that promotes health.

A model concept in thinking about transportation systems and making connections between people and places is Complete the Streets. Complete streets are "designed and operated to enable safe access for all users. Pedestrians, bicyclists, motorists and bus riders of all ages and abilities are able



to safely move along and across a complete street."<sup>42</sup> A national complete the streets bill has been proposed in Congress.

Currently, of the federal transportation bill, about 80% of the funding goes toward building highways and improving road infrastructures, and approximately 20% goes toward public transit programs. As a start, a more equitable balance of funding is required. Programs in the transportation bill that help to improve traffic safety; increase availability of public transit ridership; connect people with work, home, and services in an affordable and accessible way; benefit health by increasing opportunities for physical activity; and protect the environment as well as health should continue and the funding should be increased. Specific favorable programs include the following: HSIP, CMAQ, Safe Routes to School, recreational trails, and all public transit improvement projects. Most importantly, health considerations should not be sidelined as an add-on in a number



of small program areas. All our transportation policies, programs and decisions should begin with the understanding that the health of the general public is a national priority. Health and well-being should be a critical consideration in overall transportation policy.

To be successful, these policies and programs must have positive measurable health outcomes, which will result in medical cost savings. Positive societal outcomes, such as helping to decrease the burden of climate change and societies dependance on fossil fuels, should also be considered. The elements of achieving positive health through transportation policy outlined earlier are good basic principles and offer a good place for public health professionals to start.

#### The Power of the Public Health Community

As demonstrated by the antitobacco campaign, safety belt laws, and lead poisoning prevention, public health can be a powerful advocate. The public health system is vast, with public health professionals working at national, state, and local levels in every community throughout the United States. Every public health professional has a part to play:

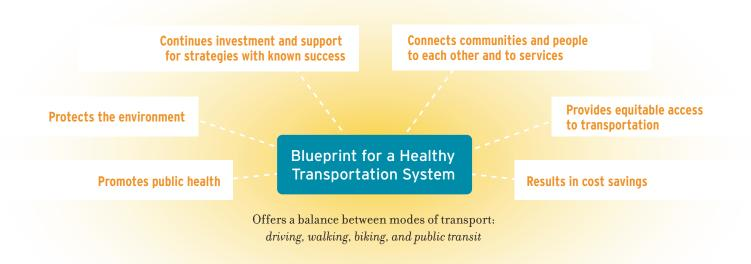
- Become knowledgeable about the connections between transportation, land-use decisions, and community health.
- Learn about transportation policies and how they relate to and affect public health.
- Engage with the transportation and planning community.
- Insert health into the transportation and land-use planning and decision-making process by informing colleagues about the connections between transportation and health.
- Ensure that the public health impacts of any transportation and land-use projects are properly assessed.
- Advocate for transportation and land-use policies and practices that promote good health.

- · Help build a strong foundation—including knowledge base, capacity, and training—for the next generation of public health professionals.
- Ensure health is prominent in the national debate around the reauthorization.
- Represent health interests in the T4.America national campaign to reform federal transportation policy.

Right now, an advocacy campaign to reform transportation policy via the reauthorization of the federal surface transportation bill (SAFETEA-LU) is under way called Transportation for America (T4America). T4America has developed a platform for advocacy and hopes to encourage more health and public health organizations to join the campaign. The American Public Health Association (APHA) is a leader in T4America and is working to reach out and engage the public health community. APHA is working to:

- Engage in a conversation with public health professionals to learn how they see these issues and what is needed to resolve them.
- Educate public health professionals about the connections between transportation and health and the current efforts to reform transportation policy in the United States.
- Encourage public health professionals to join the T4America campaign.
- Provide opportunities and actions that public health advocates can take to do their part in promoting healthy transportation policy and practice.

The information provided in this report is intended to provide background information about the intersection between transportation policy and public health and to serve as a tool to help bring the voice of public health into the transportation fold. Together with those in the T4American campaign and the many public health professionals across the country, healthy transportation policy reform is possible.



### Health and Safety Related Programs in SAFETEA-LU<sup>a</sup>

PROGRAM		FY2005	FY2006	FY2007	FY2008	FY2009
Safe Routes to School	Authorized	\$54 M	\$100 M	\$125 M	\$150 M	\$ 183 M
	Appropriated	\$51 M	\$96 M	\$122 M	\$147 M	N/A
Road Safety	Authorized Appropriated	0	\$500 K N/A	\$500 K N/A	\$500 K N/A	\$500 K N/A
Highway Safety	Authorized	0	\$1,236 M	\$1,256 M	\$1,276 M	\$1,296 M
Improvements Program	Appropriated		\$1,005 M	\$1,255 M	\$1,053 M	N/A
CMAQ	Authorized	\$1,667 M	\$1,694 M	\$1,721 M	\$1,749 M	\$1,777 M
	Appropriated	\$1,578 M	\$1,616	\$1,693	\$1,723 M	N/A
Recreational Trails Program	Authorized	\$ 60 M	\$70 M	\$75 M	\$80M	\$85M
	Appropriated	\$59.1 M	\$68.4 M	\$74.1 M	\$79.1 M	N/A
Urbanized Area Formula	Authorized	\$3,593 M	\$3,794 M	\$3,947 M	\$4,281 M	\$4,553 M
Grants	Appropriated	N/A	\$3756 M	N/A	N/A	N/A
Formula Program for Elderly Persons and Person with Disabilities	Authorized Appropriated	\$95 M N/A	\$112 M \$110 M	\$117 M \$117 M	\$127 M N/A	\$133 M N/A
Other than Urban Area	Authorized	\$251 M	\$448 M	\$467 M	\$506 M	\$537 M
Formula Program	Appropriated	N/A	\$444 M	\$466 M	N/A	N/A
New Starts	Authorized	\$1,438 M	\$1,503 M	\$1,366 M	\$1,500 M	\$1,609 M
	Appropriated	N/A	\$1,487 M	N/A	N/A	N/A
Small Starts	Authorized Appropriated	0	0	\$200 M N/A	\$200M N/A	\$200 M N/A
New Freedom Program	Authorized Appropriated	0	\$78 M \$77.2 M	\$81 M \$81 M	\$87.5 M N/A	\$92.5 M N/A

a. Funding amounts were provided by the Congressional Research Center. NOTE: All amounts in millions of US dollars. N/A indicates information not available.

## REFERENCES

- 1 Ewing R, Pendall R, Chen D. Measuring Sprawl and Its Impact. Washington, DC: Smart Growth America; 2002. Available at www.smartgrowthamerica.org/sprawlindex/ sprawlindex.html. Accessed October 21, 2008.
- <sup>2</sup> World Health Organization, Commission on Social Determinants of Health. Closing the Gap in a Generation: Health Equity Through Action on the Social Determinants of Health. Geneva, Switzerland: World Health Organization; 2008. Available at http://whqlibdoc.who.int/publications/2008/9789241563703\_eng.pdf. Accessed October 14, 2008.
- 3 Hanna K, Coussens C. Rebuilding the Unity of Health and the Environment: A New Vision of Environmental Health for the 21<sup>ST</sup> Century. A Workshop Summary for the Roundtable on Environmental Health Sciences, Research, and Medicine, Division of Health Sciences Policy. Washington, DC: The National Academies Press; 2001. Available at: http://www.nap.edu/catalog.php?record\_id=10044. Accessed October 14, 2008.
- 4 Frank L, Engelke P, Schmid T, Engelke P, Schmid T. Health and Community Design. The Impact of the Built Environment on Physical Activity. Washington, DC: Island Press;

- <sup>5</sup> Frumkin H, Frank L, Jackson RJ. Urban Sprawl and Public Health: Designing, Planning and Building for Healthy Communities. Washington DC: Island Press; 2004.
- 6 American Public Health Association, American Public Health Association Policy Statement 2004-4. Creating Policies in Land-use and Transportation Systems that Promote Health. Washington, DC: American Public Health Association; 2004. Available at: www.apha.org/advocacy/policy/policysearch/default.htm?id=1282. Accessed
- <sup>7</sup> Lee V, Mikkelsen L, Srikantharajah J, Cohen L. Strategies for Enhancing the Built Environment to Support Healthy Eating and Active Living. Oakland, CA: Prevention Institute; 2008. Available at: www.preventioninstitute.org/documents/builtenvironment.pdf. Accessed October 10, 2008.
- 8 American Public Health Association. American Public Health Association Policy Statement 2007-9. Building a Public Health Infrastructure for Physical Activity Promotion. Washington, DC: American Public Health Association; 2007. Available at: www.apha.org/ advocacy/policy/policysearch/default.htm?id=1358. Accessed October 10, 2008.
- 9 American Public Health Association. American Public Health Association Policy Statement 2007-8. Addressing the Urgent Threat of Global Climate Change to Public Health and the Environment. Washington, DC: American Public Health Association; 2007. Available at: www.apha.org/advocacy/policy/policysearch/default.htm?id=1351. Accessed October 10, 2008.
- 10 Surface Transportation Policy Project. Transportation and Social Equity. Available at: www.transact.org/library/factsheets/equity.asp. Accessed October 11, 2008.
- <sup>11</sup> Frank L, Kaveage S, Litman T. Promoting Public Health Through Smart Growth. Building Healthier Communities Through Transportation and Land Use Polices, and Practices. Vancouver, British Columbia, Canada: SmarthGrowth, B.C.; 2006. Available at: www.policylink.org/HealthAndPlace/Smartgrowthontransitlanduse.pdf.pdf. Accessed October 10,
- 12 Centers for Disease Control and Prevention. Overweight and Obesity. Available at: www.cdc.gov/nccdphp/dnpa/obesity/index.htm. Accessed September 12, 2008.
- 13 WEACT for Environmental Justice. Available at: http://www.weact.org/Programs/EJAdvocacyGovtAccountability/MTAAccountabilityCampaign/DirtyDieselCampaign/tabid/30 6/Default.aspx. Accessed October 14, 2008.
- 14 National Institutes of Health, National Institute of Diabetes, Digestive and Kidney Diseases. Statistics Related to Overweight and Obesity: The Economic Costs. Available at: http://win.niddk.nih.gov/statistics/index.htm. Accessed October 10, 2008.
- 15 Pratt M, Marcera C, Wang, G. Higher direct medical costs associated with physical inactivity. Physician Sports Medicine, 2000;28:63-70.
- 16 Centers for Disease Control and Prevention. Injury center. Available at: www.cdc.gov/ncipc/. Accessed October 10, 2008.
- 17 NHTSA, National Center for Statistics and Analysis. Traffic Safety Facts: 2005 Data. Washington, DC: NHTSA; 2005. DOT HS 810 620. Available at: wwwnrd.nhtsa.dot.gov/Pubs/810620.PDF. Accessed October 10, 2008.
- 18 AAA. Crashes versus Congestion Report. What's the Cost to Society? Accessed October 2008. Cambridge. MD: Cambridge Systematics. Inc.: 2008. www.aaanewsroom.net/assets/files/20083591910.crashesVscongestionfullreport2.28.08.pdf. Accessed October 10,
- 19 Surface Transportation Policy Project. Mean Streets: Pedestrian Safety, Health and Federal Transportation Spending, Washington, DC: Surface Transportation Policy Project; 2002. Available at: www.transact.org/PDFs/ms2002/MeanStreets2002.pdf. Accessed October 10, 2008.
- 20 NHTSA 2008. Traffic Safety Facts. 2007 Traffic Safety Annual Assessment-Highlights. Washington, DC: NHTSA; 2005. DOT HS 811 017. Available at: www-nrd.nhtsa.dot.gov/ Pubs/811017.PDF. Accessed October 10, 2008.
- <sup>21</sup> Centers for Disease Control and Prevention. Asthma's Impact on Children and Adolescents. Available at www.cdc.gov/asthma/children.htm. Accessed October 14, 2008.
- 22 American Academy of Allergy, Asthma and Immunology Web site. Available at: www.aaaai.org, Accessed October 10, 2008.
- 23 Centers for Disease Control and Prevention. National Asthma Control Program. America Breathing Easier 2007. Atlanta, GA: National Center for Environmental Health; 2007. Available at: www.cdc.gov/asthma/pdfs/aag07.pdf. Accessed October 10, 2008.

- 24 Federal Highway Administration. 2000. Addendum to the 1997 Federal Highway Cost Allocation Study Final Report, May 2000. Available at: www.fhwa.dot.gov/policy/hcas/ addendum.htm. Accessed October 10, 2008.
- 25 Gauderman WJ, Vora H, McConnel R, et al. Effect of exposure to traffic on lung development from 10 to 18 years of age: a cohort study. Lancet. 2007; 369: 571-577.
- <sup>26</sup> Brugge D, Durant JL, Rioux C. Near-highway pollutants in motor vehicle exhaust: A review of epidemiologic evidence of cardiac and pulmonary health risks. Environ Health. 2007;6:23. Published online August 9, 2007, at www.pubmedcentral.nih.gov/articlerender.fcgi?artid=1971259.
- 27 Kim JJ, Huen K, Adams S, et al. 2008. Residential Traffic and Children's Respiratory Health, Environ Health Perspect, 2008;116:1274-1279.
- <sup>28</sup> U.S. Census Bureau. American Housing Survey for the United States: 2005. Current Housing Reports, Series H150/05. Washington, DC: U.S. Government Printing Office; 2006. Available at: www.census.gov/prod/2006pubs/h150-05.pdf. Accessed October 12, 2008.
- <sup>29</sup> American Public Health Association. American Public Health Association Policy Statement 2007-9. Addressing the Urgent Threat of Global Climate Change to Public Health and the Environment. Washington, DC: American Public Health Association; 2007. Available at: www.apha.org/advocacy/policy/policysearch/default.htm?id=1351. Accessed October 10, 2008.
- 30 Energy Information Administration. Emissions of Greenhouse Gases in the United States 2005. DOE/EIA-0573(2005). Washington, DC: U.S. Department of Energy; 2006. Available at: http://tonto.eia.doe.gov/FTPROOT/environment/057305.pdf. Accessed
- 31 US Environmental Protection Agency. A Wedge Analysis of the U.S. Transportation Sector. EPA420-F-07-049. Washington, DC: US Environmental Protection Agency; 2007. Available at: http://epa.gov/otag/climate/420f07049.htm. Accessed October 11, 2008.
- 32 Healthy People 2010: Understanding and Improving Health. Washington, DC: US Department of Health and Human Services; 2000. Also available at: http://web.health.gov/healthypeople/document/. Accessed June 19, 2001.
- 33 Surface Transportation Policy Project. Transportation and Poverty Alleviation. Available at: www.transact.org/library/factsheets/poverty.asp. Accessed October 11, 2008.
- 34 Surface Transportation Policy Project. Transportation and Housing. Available at: www.transact.org/library/factsheets/housing.asp. Accessed October 11, 2008.
- 35 Policy Link. Equitable Development Toolkit: Building Regional Equity, Transit Oriented Development. Oakland, CA: Policy Link; 2008. Available at: www.policylink.org/documents/TODTool\_FINAL.pdf. Accessed October 11, 2008.
- 36 Dannenberg A, Bhatia R, Cole BL, Heaton SK, Feldman JD, Rutt CD. 2008. Use of health impact assessment in the US. 27 case studies, 1999-2007. Am J Prev Med. 2008;34:241-256.
- <sup>37</sup> Cole B, Agyekum G, Hoffman S, Shimkhada R. Mass Transit Health Impact Assessment: Potential Health Impacts of the Governor's Proposed Redirection of California State Transportation Spillover Funds. Los Angeles, CA: UCLA School of Public Health. Division of Health Services: 2008. Available at: www.ph.ucla.edu/hs/healthimpact/docs/MassTransitHIA\_June2008.pdf. Accessed October 11, 2008
- 38 USDOT. FHA/FTA website. Transportation Planning and Capacity Building. Available at: www.planning.dot.gov/metro.asp. Accessed October 11, 2008.
- <sup>39</sup> USDOT Federal Highway Administration. 2005. A summary of highway provisions in SAFETEA-LU. Available at: www.fhwa.dot.gov/safetealu/summary.htm. Accessed October 11, 2008
- 40 USDOT Federal Highway Administration March/April 2006. The straight scoop on SAFETEA-LU. Available at: www.tfhrc.gov/pubrds/06mar/01.htm. Accessed October 11,
- 41 Gottshci T, Mills K. Active Transportation for America. Washington, DC: Rails to Trails Conservancy. 2008. Available at www.railstotrails.org/whatwedo/trailadvocacy/ ATFA/index.html. Accessed October 21, 2008.
- 42 Complete the Streets Web site. Available at: www.completestreets.org/. Accessed September 16, 2009.



800 I Street NW Washington, DC 20001 (202) 777-APHA (2742)

Protect, Prevent, Live Well

#### **About APHA**

The American Public Health Association is the oldest and most diverse organization of public health professionals in the world and has been working to improve public health since 1872. The Association aims to protect all Americans and their communities from preventable, serious health threats and strives to assure community-based health promotion and disease prevention activities and preventive health services are universally accessible in the United States. APHA is committed to health equity and a healthy global society. The Association's broad array of public health professionals are champions of and advocate for healthy people and communities.

The development of this report was supported through a grant provided by the **Convergence Partnership Fund**.

